





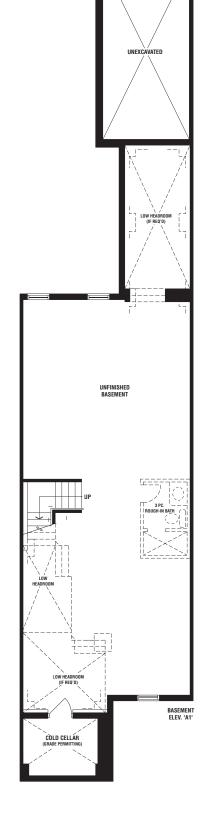


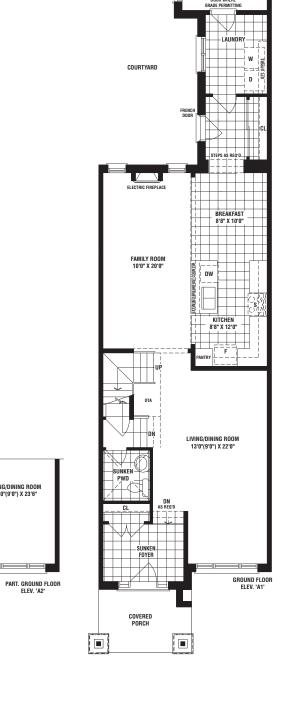


NORFOLK 2012 SQ. FT.

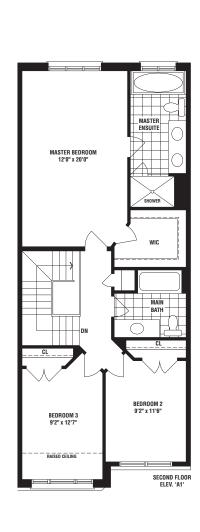
UNFINISHED BASEMENT

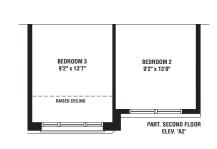
PART. BASEMENT ELEV. 'A2'





GARAGE 9'8" X 20'0"







Materials, specifications and floor plans are subject to change without notice. All renderings are artist's conceptions. All floor plans are approximate dimensions. Actual usable floor space may vary from the stated floor area. E. & O.E. LT2001

COVERED PORCH

Generations of Excellence